Infrastructure Systems	
------------------------	--

Product/Solution		System concept		Support information			Company information		
Energy	Water E	Vater Environment M		Mobil	lobility Industry Inform		<u>Informa</u>	nation and Control Platforms	
Site Top	Product/S	<u>Solution</u>	Wate	r Enviro	nmen	<u>t</u> Ballast v	v ater puri	fication system(ClearBallast)	

### Ballast water purification system(ClearBallast)

Our ballast water purification systems for ships protect ocean ecosystems and contribute to global environmental preservation.

## Overview

Ballast water is sea water used to stabilize hull balance when unloading cargoes. Such sea water contains local plankton, bacteria, viruses, mud and sand of the unloading port where the ballast water is taken. As the ballast water is discharged together with the plankton, etc. at another port, it possibly impacts the

ecosystem in the sea area, causing a global-scale environmental damage.

To overcome this problem, IMO (International Maritime Organization) stipulates all new ships from 2012 (with all ships fitted by 2017) to install Ballast Water Management System on board which shall meet the Standard on the water quality.

Our system adopts the "Coagulation & Magnetic Separation Method" and realizes an environmentally-friendly water purification technology which requires no toxic chemicals.

Consequently, there is no risk of marine pollution which could be caused by residual toxic chemicals. Furthermore it can also significantly reduce mud sediment in Ballast Tank.

#### Features

chemicals

- 1. No restriction on ballast water discharge operation Ballast water is purified at intake, so smooth unloading and the gravity discharge can be performed without any restriction as no treatment is required when discharging water.
- Greatly reduces mud sediment in Ballast Tank
   By adopting coagulation method, our system can not only efficiently collect plankton, bacteria and mud but
   also greatly reduce mud sediment in Ballast Tank.
- 3. No byproduct caused by chemicals As our system uses neither biological toxicity nor neutralizing chemical, no harmful byproduct is generated by
- 4. No need to inject chemicals when discharging ballast water

In the biological toxicity tests conducted according to the IMO convention, the water treated by our system has been confirmed to have no impact on organisms even if it is discharged without being diluted. Our system requiring no chemicals at discharge of ballast water can be said to be an environmentally-friendly system.

- 5. Does not damage coatings inside the ballast tank or pipes Because no oxidant is included in the additive agents used in our system, there is no concern about the damage on the coatings inside the ballast tank and pipes.
- 6. Water salinity does not make an impact on this system treatment Our system where "coagulation", "magnetic separation" and "filter separation" technologies are combined is not affected by the water salinity, so it can provide superior performance in any water area including seawater, brackish water and fresh water.
- 7. Low power consumption

Our system is energy conservation type, so it realizes low power consumption.

8. Easy explosion prevention

Explosion-proof measures are necessary only around the motor area.

## System Overview

Pre-treatment using coagulation technology

Hitachi Coagulation Process, by mixing coagulants and magnetic powder into seawater taken by Ballast Pump, forms Magnetic Flocs that include Plankton, viruses and other microorganisms as well as mud and sand.

Electric systems for water and sewage Drinking water treatment systems Sewage treatment systems Industrial water treatment systems Ballast water purification system(ClearBallast) Introduction to overseas business

Sitemap

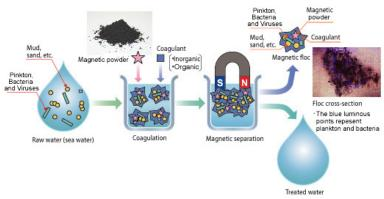
HITACHI Inspire the Next

Contact Us

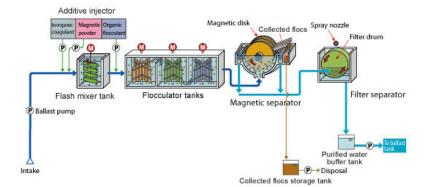
Contact Us

Contact us from here.


Inquiries about Water Environment System (Plant & Facility) Ballast water purification system(ClearBallast) : Infrastructure Systems : Hitachi



Process outline



System flow



# An example of land-based test result (in brackish water region) [PSU: 23]

Item	D-2 Standard Requirement	Untreated water	Treated water	Control
Microorganism greater than 50µm (microorganisms/m³)	<10	269,500	<10	240,666
Microorganism from 10 to 50µm (microorganisms/ml)	<10	2,064	<10	888
Toxicogenic Vibrio Cholerae (O1, O139) (cfu/100ml)	<1	<1	<1	<1
Escherichia coli (cfu/100ml)	<250	1,596	<250	320
Intestinal Enterococci (cfu/ml)	<100	<100	<100	<100

\* PSU: Practical Salinity Unit

\* For untreated water, the data is water quality immediately before starting treatment (immediately after intake). For treated water and control, the data is water quality after 5 days.

An example of onboard test result	(in seawater region) [PSU: 31]
in example of endeard teet recut	

ltem	D-2 Standard Requirement	Untreated water	Treated water	Control
Microorganism greater than 50µm (microorganisms/m³)	<10	31,603	<1	8,392
Microorganism from 10 to 50µm (microorganisms/ml)	<10	155	<1	15
Toxicogenic Vibrio Cholerae (O1, O139) (cfu/100ml)	<1	<1	<1	<1
Escherichia coli (cfu/100ml)	<250	<250	<250	<250

http://www.hitachi.com/businesses/infrastructure/product\_solution/water\_environment/ballast.html

14.	5.	2014	
-----	----	------	--

Ballast water purification system(ClearBallast) : Infrastructure Systems : Hitachi

Intestinal Enterococci (cfu/ml)	<100	<100	<100	<100	
---------------------------------	------	------	------	------	--

\* PSU: Practical Salinity Unit

\* For untreated water, the data is water quality immediately before starting treatment (immediately after intake). For treated water and control, each data is water quality after 5 days.

### Specification

#### Specification

Ballast	Footprint (m <sup>2</sup> ) *1							
Pump Capacity (m³/h)	Coagulation Tank	Flocculation Tank (Vertical Blade)	Magnetic Separator	Filter Separator	Additive Processing Unit *2	Collected Flocs Heating Equipment	Control panel	Electric Power (kW)
200	1.2	3.3	4.2	4.3	4.5	1.4	1.2	21
400	1.8	3.7	6.8	7.5	8.3	1.4	1.2	31
800	2.5	11	14	16	8.3	2.3	2.0	56
1,200	5.4	16	27	28	17	4.6	2.8	85
1,600	5.0	22	29	32	17	4.6	2.8	112
2,400	11	32	53	56	44	9.2	4.0	170

\*1 Indicates the footprint of each component.

\*2 Includes the magnetic powder injector, inorganic coagulant injector and organic flocculant injector.

#### Notes:

As this system enables flexible equipment layout plans depending on ship's structure, please contact us for details.

- 1. Equipment can be divided into some parts and installed apart from each other, if the installation area is limited.
- For one of the countermeasures against the limited installation area problem, it is also feasible to utilize a water tank including a ballast tank unused as an alternative for a coagulator tank, flocculator tanks or a collected flocs heating equipment.
- 3. The flocculation tank be rotated 90 degrees and installed as option.
- 4. Then the flocculation tank, the magnetic separator and the filter separator can be installed in a vertical formation.

# Applications

Shipping field

page top

Terms of Use | Privacy Policy | Update History

© Hitachi, Ltd. 1994, 2014. All rights reserved.